LAKE COUNTY ACTION TEAM



Partnering to Better Serve Children and Families in Our Community

Permanency Enhancement Project

Presentation Developed by NIU Center for Child Welfare and Education

PERMANENCY IN ILLINOIS

- Illinois is one of the lowest performing states as it pertains to permanency
- Median length of stay in foster care in Illinois is 32.7 months (as of 09-30-15*)
- Cases open after 36 months
 - African American 44%
 - Hispanic 34%
 - White 31%

*Data Source: Fostering Court Improvement http://fosteringcourtimprovement.org/il/DCFSRegion/Northern/

CHILDREN OF COLOR IN CHILD WELFARE

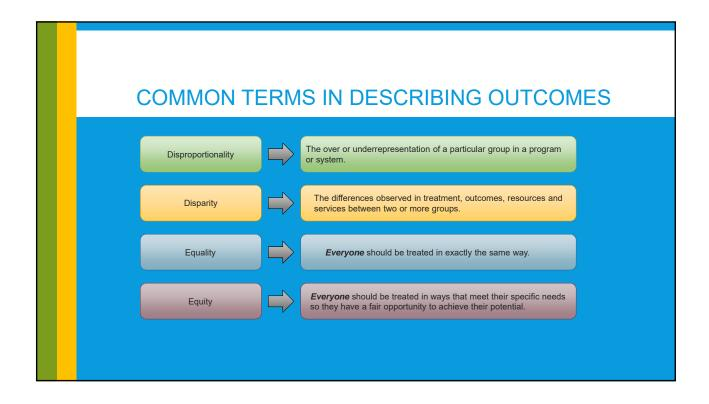
- Higher occurrence of placement changes
- Stay in the system longer
- Less likely to be adopted
- Less likely to be reunified
- Receive fewer supports

Child Welfare Information Gateway. (2011). Addressing racial disproportionality in child welfare Washington, DC: U.S. Department of Health and Human Services, Children's Bureau.

NORTHERN REGION PEP VISION

Improve permanency outcomes and reduce disproportionality and disparity of children of color in foster care in partnership with the communities.





PEP REGIONAL GOALS

- Improve remain home permanency outcomes
- Improve return home permanency outcomes
- Improve adoption/guardianship permanency outcomes
- Reduce disproportionality and disparate outcomes of African American and Hispanic youth in foster care



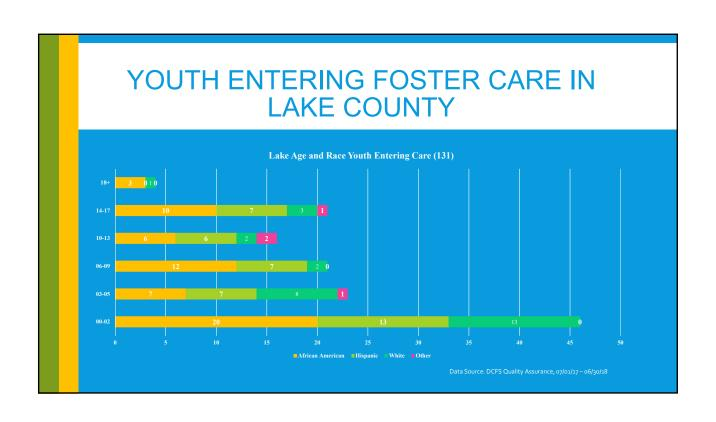
PEP HISTORY

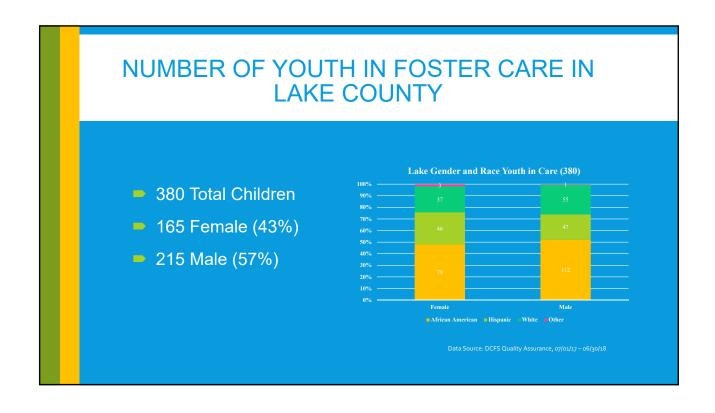
- Partnership with DCFS African American Advisory Council, Illinois African American Family Commission, Universities*
- Focus groups with stakeholders, town hall meetings, community forums, and regional symposiums
- Anti-racism training for DCFS staff and communities
- Partner with community to form and sustain action teams co-led by DCFS and community representative

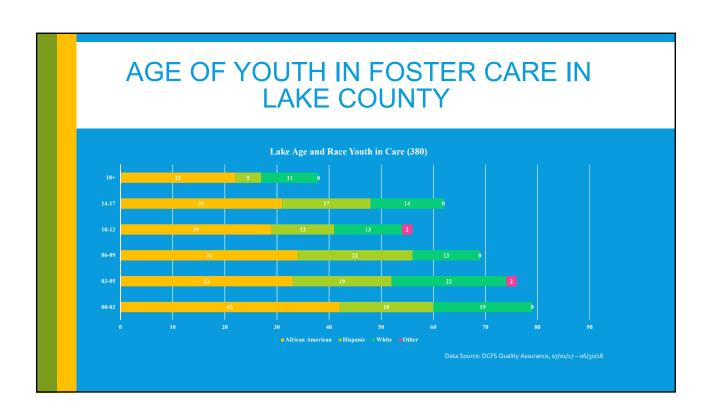
*Partnership Universities include Illinois State University, Southern Illinois University (Edwardsville), Northern Illinois University, and University of Illinois at Chicago.

YOUTH IN FOSTER CARE IN LAKE COUNTY

- ·How many are there?
- ·How old are they?
- •Where do they live?
- •What are their permanency goals?







WHERE THE CHILDREN LIVE

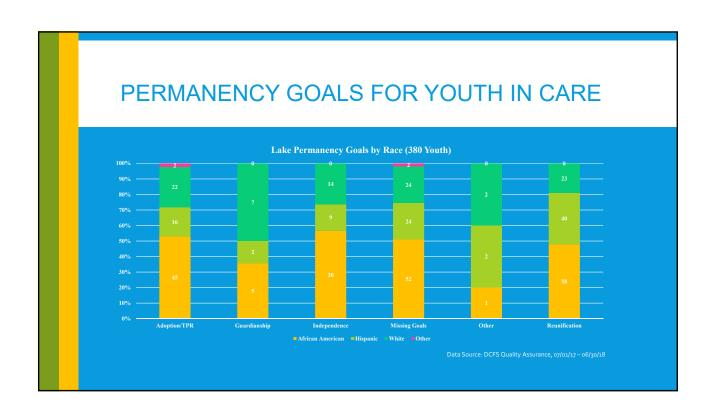
- Foster/Relative homes 277
- Residential 15
- Other Institutions 49
- Independent Living 14
- Other Care 25

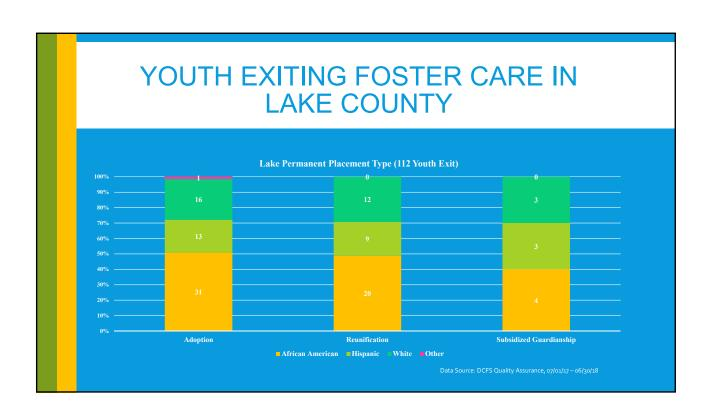


Data Source: DCFS Quality Assurance, 07/01/17 - 06/30/18

PERMANENCY GOALS OF YOUTH IN CARE IN LAKE COUNTY

- Foster Care is meant to be temporary, not permanent.
- The permanency goals for foster care children are:
 - Return Home 32%
 - Adoption and Guardianship 26%
 - Independence 14%
 - Other 1%



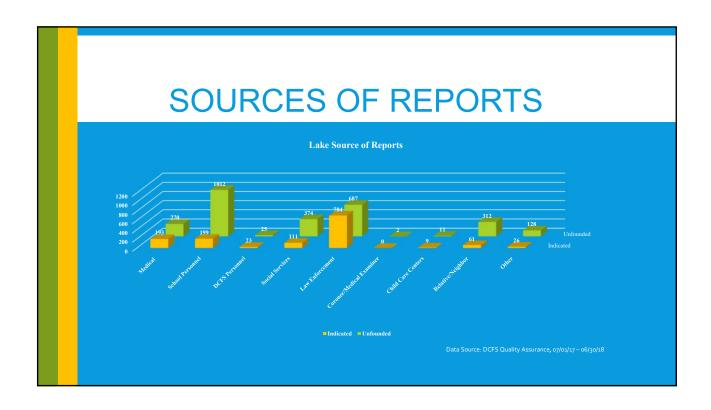


ALLEGATION SUBSTANTIATION PROCESS

- Hotline Report hotline decides whether to accept a report of abuse or neglect based on DCFS guidelines
- Investigation each report is investigated for evidence of abuse and or neglect and risk of danger in the home
- Unfounded Allegation no credible evidence of abuse or neglect
- Indicated Allegation found credible evidence of abuse or neglect, report is substantiated

SOURCES OF REPORTS

- Law Enforcement (1391) and School Personnel (1211) filed the highest number of reports
- School Personnel (84%) and Relative/Neighbor (84%) had the highest percent of unfounded reports within each group's total number of reports



ABUSE AND NEGLECT ALLEGATIONS Total Allegations Reported 6,856 Indicated Allegations 1,787 Abuse Allegations 2,460 Indicated Abuse Harms 507 (21%) Neglect Allegations 4,396 Indicated Neglect Harms 1,280 (29%) NOTE: there are more than 2x more neglect cases indicated than abuse cases

TOP INDICATED ALLEGATIONS IN LAKE COUNTY

Indicated Abuse Category

Substantial risk of injury/Substantial risk of sexual injurySexual abuse147

Physical abuse 110

Indicated Neglect Category

Blatant disregard 950

827 indicated allegations of blatant disregard - substantial risk of injury

Lack of supervisionEnvironmental neglect54

Data Source: DCFS Quality Assurance, 07/01/17 – 06/30/1

DISPROPORTIONALITY

 Disproportionality in child welfare refers to differences in the percentage of children of a certain racial / ethnic group in the population when compared to the percentage of the children of the same group in the child welfare system



DISPROPORTIONALITY

- African American children comprise only 7.5% of the total youth population in Lake County, but 50.26% of youth are in the foster care
- Hispanic youth are less represented in the foster care system (24.47%) than they are in the total youth population in Lake County (30.1%)

